

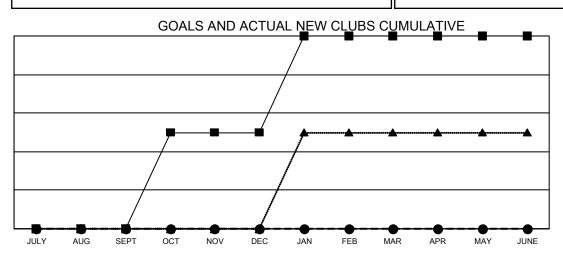
## GAT MONTHLY MEMBERSHIP PROGRESS REPORT

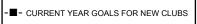
**Multiple District 8** 

LOCATION: LOUISIANA

Results as of: 7/31/2020

| Clubs                 |               |           |               | Members               |                        |                         |                                                    |  |  |
|-----------------------|---------------|-----------|---------------|-----------------------|------------------------|-------------------------|----------------------------------------------------|--|--|
| RESULTS FOR 2020-2021 |               |           |               | RESULTS FOR 2020-2021 |                        |                         |                                                    |  |  |
| QUARTER               | NEW CLUB GOAL | NEW CLUBS | DROPPED CLUBS | QUARTER               | BER GROWTH NET<br>GOAL | MEMBER GROWTH<br>ACTUAL | DROPPED<br>MEMBERS ACTUAL<br>(including transfers) |  |  |
| JULY/AUG/SEPT         | 0             | 0         | 0             | JULY/AUG/SEPT         | 12                     | 25                      | 35                                                 |  |  |
| OCT/NOV/DEC           | 1             | 0         | 0             | OCT/NOV/DEC           | 25                     | 0                       | 0                                                  |  |  |
| JAN/FEB/MAR           | 1             | 0         | 0             | JAN/FEB/MAR           | 28                     | 0                       | 0                                                  |  |  |
| APR/MAY/JUNE          | 0             | 0         | 0             | APR/MAY/JUNE          | 20                     | 0                       | 0                                                  |  |  |

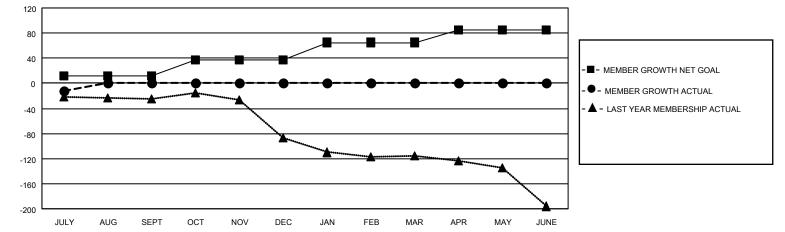




- CURRENT YEAR ACTUAL NEW CLUBS







| DROPPED CLUBS: 0 |    | 12 CLUBS OF 143 ADDED 1 OR MORE | GENDER DISTRIBUTION                |                |     |
|------------------|----|---------------------------------|------------------------------------|----------------|-----|
|                  |    | NEW MEMBERS                     | MALE                               | 2,580 (67.97%) |     |
|                  |    |                                 | FEMALE                             | 1,216 (32.03%) |     |
| DROPPED MEMBERS  |    |                                 |                                    |                |     |
| DECEASED         | 3  | CLICK HERE FOR CUMULATIVE       | TOTAL FAMILY UNIT MEMBERS          |                | 643 |
| CLUB CANCELLED 0 |    | MEMBERSHIP DATA                 |                                    |                | 334 |
| OTHER 32         |    |                                 | FAMILY MEMBERS PAYING HALF<br>DUES |                |     |
| TOTAL            | 35 |                                 |                                    |                |     |